# **HITACHI**

Reliable solutions



# **Southeast Asia**



## **HYDRAULIC EXCAVATOR**

Model Code: ZX130-5G

Engine Rated Power: 67 kW (90 HP)

Operating Weight: 12 200 - 12 800 kg

Backhoe Bucket (ISO Heaped): 0.19 - 0.59 m<sup>3</sup>





### **More Production with Less Fuel** Page 4-5

- · 8% reduction in fuel consumption, 4% increase in production
- · More fuel reduction in the ECO mode
- · Swift front movements with HIOS III hydraulics
- · Powerful lifting operation
- · Power boost
- · Boosted traction force



### No Compromise on Operator Comfort

Page 8-9

- · Comfortable operating environment
- · Comfort-designed operator seat
- · Robust cab



### Pursuits of Performance and **Durability**

- · Prestige R&D and quality control
- · Durable, reliable engine
- · Rock-solid, durable front attachment
- · Strengthened undercarriage
- · Proven upperstructure



### **Simplified Maintenance** Page 10-11

· Dust-proof indoor net

- · Grouped remote inspection points
- · Attractive, robust body
- · Low life cycle costs





# **Reliable Solutions, Various Versions**

Page 12

- · No limitation
- $\cdot$  Varied jobs, varied options



- $\cdot$  Remote fleet management with Global e-Service
- · Parts and service



Note: The photos in this brochure show excavators equipped with 3.01 m reinforced arm, 0.45  $\,\mathrm{m}^3$  buket.

# More Production with Less Fuel

# 8% Reduction in Fuel Consumption, 4% Increase in Production

New ZAXIS is a fuel-thrifty excavator that can reduce fuel consumption by 8% while increase production by 4%, compared to the precedent ZX120-1, thanks to the HIOS III hydraulic system and engine control system, thereby reducing CO<sub>2</sub> emissions.

### More Fuel Reduction in the ECO mode

The ECO mode, a new economical mode, gives high productivity with less fuel and can cut fuel consumption by 14% compared to the PWR mode.





### Swift Front Movements with HIOS\* III Hydraulics

Operating speed increases with less fuel consumption thanks to the HIOS III hydraulic system, developed by industry-leading hydraulic technologies and a wealth of experience. Actuators work quickly by boom weight, without needing a regenerative circuit and pressure oil.

\*Human & Intelligent Operation System

### **Rapid Arm Roll-in**

Arm roll-in speed increases by combined flow from arm and boom cylinders through regenerative valves for productive excavation.

### **Fast Arm Speed During Boom Lowering**

Arm speed increases by boom weight during boom lowering, without needing pressure oil from a pump. That is, arm circuit flow is increased for higher arm speed, allowing for quick loading of a dump truck and positioning of the front.



### **Power Boost**

The Power Boost allows the operator to surge 5% more digging force for powerful excavation by pressing its button on the control lever.

### **Boosted Traction Force**

The traction force is increased by 15%, allows powerful traveling on rough ground.

### **Powerful Lifting Operation**

The Auto Power Lift mode, which automatically surge lifting force by 6% when needed, allows for powerful lifting of buried concrete pipes or sheathing sheets.



# Pursuits of Performance and Durability

# Prestige R&D and Quality Control Hitachi has earned praise for technological prowess and product performance around the world. R&D Division has a track record – including excellent design, stress analysis expertise using CAE system, and abundant production data base. What's more, a large-scale durability test field (427 hm²) allows for a series of stringent testing of new machines. Production Division strives to automatize production processes, including robotic welding, machining, painting, assembling and transferring. Main pump testing area Mild-sized excuvator assembly line Mild-sized excuvator assembly line Simulation testing from opprator stati

### **Durable, Reliable Engine**

This engine has a track record showing impressive durability at countless tough job sites around the world.

The engine — associated with a rugged design, a direct fuel injection system and an elaborate governor — goes green, and complies with EU Stage II and US EPA Tier 2 emissions regulations.

The cooling system well keeps the engine cool. The cooling fan is improved to cool the engine more efficiently.

The ample-capacity intercooler and turbocharger help yield a whopping 67 kW (90 HP) output for higher production in shorter job schedule.





### **Rock-Solid, Durable Front Attachment**

The brackets at the boom foot enhance its durability because of steel bushings added. Arm cylinder and boom cylinders (rod extend ends) cushion shocks at stroke ends to cut noise and extend service life.

Joint pins at the front attachment are tightly fit to reduce jolt and sound. The arm-bucket joint is protected by WC thermal spraying on its contact surfaces to reduce wear and jolt. New-type HN bushings, utilized on joint pins, retain grease inside for longer greasing intervals. A reinforced resin thrust plate, provided at front attachment joints, helps reduce wearing noise.



### **Strengthened Undercarriage**

The X-beam frame is made monolithically with fewer welds for higher rigidity and durability.

Idler brackets and travel motor brackets are both thickened for added durability.

### **Proven Upperstructure**

The upperstructure frame is reinforced with the proven D-section skirt to increase rigidity against damage by obstacles.

The door catch is improved to shut the door tightly, reducing door rattling.







Reinforced resin thrust plates



WC thermal spraying



(-beam frame



Boom foot bracket

# No Compromise on Operator Comfort

### **Comfortable Operating Environment**

You'll feel comfortable and confident, with plenty of leg space and excellent visibility when entering the cab. The new compact console gives more leg space. The new door pillar is shifted rearward by 70 mm to widen an entry space for easy access. A new LED room light, interlocked with the door, turns on when the door opens. The front window is easily removed and stored overhead using slide rails. The overhead window is openable for ventilation. Lots more air vents for air conditioner are located strategically for uniform air circulation inside the cab. The control panel and control levers are arranged within easy reach of the operator. AM/FM radio and AUX port (optional) for a mobile music player are available for a long work day with less fatigue. All these designs focus on operator comfort.

### **Comfort-Designed Operator Seat**

The luxury cloth seat is fitted with a headrest and arm rests for operator comfort. The seat can be adjusted in multiple ways, sliding and reclining, to suit operator's size and preferences. The seat can slide rearward by 40 mm more for added leg space. The air suspension seat with a heat pad is optional.

### **Robust Cab**


The robust cab, meeting the OPG (Top Guard Level 1), protects the operator from falling objects. The pirot control shut-off lever is provided with the neutral engine start system that permits engine starting only when the pirot control shut-off lever is in Lock position.











# Simplified Maintenance



### **Dust-Proof Net**

A dust-proof net, provided at the front of radiator, can be easily removed and cleaned with compressed air.

### **Grouped Remote Inspection Points**

Service points are concentrated inside left and right covers that are readily accessible from ground level for convenient servicing and inspection, including water draining from the fuel tank, replenishment of coolant, and replacement of filters. The fuel tank is anti-corrosion coated on its inside, and has a large cleaning port at the bottom. These wise designs effectively keep fuel clean, and ease servicing. Handrails are provided at convenient locations for easy riding on the upperstructure. Plenty slip-resistant plates are located for safe maintenance.

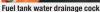
### **Attractive, Robust Body**

Side frame tops of the undercarriage are sloped to let muck slide away. Track adjuster greasing ports are repositioned for easier lubrication, and well protected from muck packing.



Grouped remote filters and inspection points











### **Low Life Cycle Costs**

Service intervals are long enough to slash maintenance costs.



Lubricant

Consumables

# Reliable Solutions, Various Versions



### **No Limitation**

ZX130-5G is a user-friendly and versatile excavation machine. Available with a variety of options, it is suitable for a wide range of applications and can be made to meet distinguished type of requirements.

### **Varied Jobs, Varied Options**

Lower cab front guard is provided for protection against debris during demolition and breaker operation.



# **SPECIFICATIONS**

### ENGINE

Model ..... Isuzu CC-4BG1T

Type ...... 4-cycle water-cooled, direct injection

Aspiration ...... Turbocharged, intercooled

No. of cylinders ...... 4

Rated power

ISO 9249, net ...... 67 kW (90 HP) at 2 150 min<sup>-1</sup> (rpm) SAE J1349, net ..... 67 kW (90 HP) at 2 150 min<sup>-1</sup> (rpm)

Maximum torque ...... 347 Nm (35.4 kgfm) at 1 600 min<sup>-1</sup> (rpm)

Piston displacement .. 4.329 L

### HYDRAULIC SYSTEM

### **Hydraulic Pumps**

Main pumps ...... 2 variable displacement axial piston pumps

### **Hydraulic Motors**

Swing ...... 1 axial piston motor

### **Relief Valve Settings**

Implement circuit	34.3 MPa (350 kgf/cm <sup>2</sup> )
Swing circuit	32.3 MPa (330 kgf/cm <sup>2</sup> )
Travel circuit	34.3 MPa (350 kgf/cm <sup>2</sup> )
Pilot circuit	4.0 MPa (41 kgf/cm <sup>2</sup> )
Power boost	36.3 MPa (370 kgf/cm <sup>2</sup> )

### **Hydraulic Cylinders**

	Quantity	Rod diameter								
Boom	2	105 mm	70 mm							
Arm	1	115 mm	80 mm							
Bucket	1	100 mm	70 mm							

### UPPERSTRUCTURE

### **Revolving Frame**

D-section frame skirt for resistance to deformation.

### Swing Device

Swash plate piston motor with planetary reduction gear is bathed in oil. Swing circle is single-row. Swing parking brake is spring-set/hydraulic-released disc type.

### Operator's Cab

Independent spacious cab, 1 005 mm wide by 1 675 mm high, conforming to ISO\* Standards.

\* International Organization for Standardization

### UNDERCARRIAGE

### **Tracks**

Heat-treated connecting pins with dirt seals. Hydraulic (grease) track adjusters with shock-absorbing recoil springs.

### Numbers of Rollers and Shoes on Each Side

Upper roller	1
Lower rollers	7
Track shoes	44

### **Travel Device**

Each track driven by 2-speed axial piston motor. Parking brake is spring-set/hydraulic-released disc type. Automatic transmission system: High-Low.

Travel speeds ...... High: 0 to 5.5 km/h

Maximum traction force .. 117 kN (11 900 kgf)

### SERVICE REFILL CAPACITIES

SERVICE REFIEL SALAROTTES	
Fuel tank	280.0 L
Engine coolant	19.0 L
Engine oil	
Swing device	3.2 L
Travel device (each side)	4.0 L
Hydraulic system	170.0 L
Hydraulic oil tank	70.0 L

# **SPECIFICATIONS**

### **WEIGHTS AND GROUND PRESSURE**

### Operating weight and Ground pressure

			Z	ZX130-5G*1	ZX130-5G v	vith blade (optional)*1	
Shoe type	Shoe width	Arm length	kg	kPa(kgf/cm²)	kg	kPa(kgf/cm²)	
	2.10 m	12 200	38 (0.39)	13 300	42 (0.43)		
	500 mm	2.52 m	12 200	38 (0.39)	13 300	42 (0.43)	
		3.01 m	12 300	38 (0.39)	13 400	42 (0.43)	
		2.10 m	12 400	32 (0.33)	13 600	35 (0.36)	
Triple grouser	600 mm	2.52 m	12 500	32 (0.33)	13 600	35 (0.36)	
9		3.01 m	12 600	33 (0.34)	13 700	36 (0.37)	
		2.10 m	12 600	28 (0.29)	13 800	31 (0.32)	
	700 mm	2.52 m	12 700	28 (0.29)	13 800	31 (0.32)	
		3.01 m	12 700	28 (0.29)	13 900	31 (0.32)	
			12 500	27 (0.28)	13 600	30 (0.31)	
Trianglar	700 mm	2.52 m 12 500		27 (0.28)	13 700	30 (0.31)	
		3.01 m	12 600	27 (0.28)	13 800	30 (0.31)	
		2.10 m	12 600	38 (0.39)	13 800	42 (0.43)	
Flat	510 mm	2.52 m	12 700	39 (0.40)	13 800	42 (0.43)	
		3.01 m	12 800	39 (0.40)	13 900	43 (0.44)	
		2.10 m	12 200	38 (0.39)	13 400	41 (0.42)	
Pad crawler	500 mm	2.52 m	12 300	38 (0.39)	13 400	41 (0.42)	
		3.01 m	12 400	38 (0.39)	13 500	42 (0.43)	

<sup>\*1 :</sup>Including 0.50 m³ (ISO heaped) bucket weight (410 kg) and counterweight (2 400kg).

### **WEIGHT: BASIC MACHINE and COMPONENTS**

### **Basic Machine Weight and Overall width**



Excluding front-end attachment, fuel, hydraulic oil, coolant, etc., and including counterweight.

### ZX130-5G

Shoe width	Weight	Overall width
500 mm	9 500 kg	2 490 mm
600 mm	9 800 kg	2 590 mm
700 mm	10 000 kg	2 690 mm

### **Component weights**

	ZX130-5G
Counterweight	2 400 kg
Boom (with boom and arm cylinder)	1 220 kg
2.10 m arm (with bucket cylinder)	560 kg
2.52 m arm (with bucket cylinder)	600 kg
3.01 m arm (with bucket cylinder)	670 kg
0.50 m³ bucket	410 kg

### **BUCKET AND ARM DIGGING FORCES**

Arm length	2.10 m	2.52 m	3.01 m
Bucket digging force* ISO	104 kN (10 600 kgf)	104 kN (10 600 kgf)	104 kN (10 600 kgf)
Bucket digging force* SAE : PCSA 91 kN (9 300 kg		91 kN (9 300 kgf)	91 kN (9 300 kgf)
Arm crowd force* ISO	77 kN (7 900 kgf)	69 kN (7 000 kgf)	61 kN (6 200 kgf)
Arm crowd force* SAE : PCSA	74 kN (7 600 kgf)	67 kN (6 800 kgf)	60 kN (6 100 kgf)

<sup>\*</sup> At power boost

### BACKHOE ATTACHMENTS

Boom and arms are of welded, box-section design. 4.60 m boom, and 2.10 m, 2.52 m and 3.01 m arms are available. Bucket is of welded steel structure. Side clearance adjust mechanism provided on the bucket joint bracket.

### **Buckets**

	Width				Recommendation			
Capacity	VV	dth	No. Of teeth	Weight	ZX130-5G			
ISO heaped	Without side cutters	With side cutters			2.10 m arm	2.52 m arm	3.01 m arm	
0.19 m <sup>3</sup>	450 mm	570 mm	3	260 kg	0	0	0	
0.30 m <sup>3</sup>	580 mm	700 mm	3	310 kg	0	0	0	
0.40 m <sup>3</sup>	720 mm 840 mm		4	360 kg	0	0	0	
0.45 m <sup>3</sup>	800 mm 920 mm		5	390 kg	0	0	0	
0.50 m <sup>3</sup>	890 mm 1 010 mm		5	410 kg	0	0	*1 🔾	
0.59 m <sup>3</sup>	950 mm	1 070 mm	5	430 kg	0	0	_	
0.66 m <sup>3</sup>	1 030 mm	-	5	430 kg		_	_	
*2 0.50 m <sup>3</sup>	890 mm	1 010 mm	5	480 kg	0	0	*1 🔾	
*2 0.59 m <sup>3</sup>	0.59 m <sup>3</sup> 950 mm 1 070 mm 5 500 kg		500 kg	0	0	_		
One-point ripper		1	320 kg	•	•	_		
Slope-finishing blade: Width 1 10	00 mm, length 1 60	00 mm	_	430 kg	$\Diamond$	$\Diamond$	$\Diamond$	
V shape Bucket:			3	390 kg	0	0	0	

<sup>\*1</sup> With 700 mm shoes only

<sup>\*2</sup> Reinforced bucket

<sup>©</sup> Suitable for materials with density of 2 000 kg/m³ or less

O Suitable for materials with density of 1 600 kg/m³ or less

<sup>☐</sup> Suitable for materials with density of 1 100 kg/m³ or less

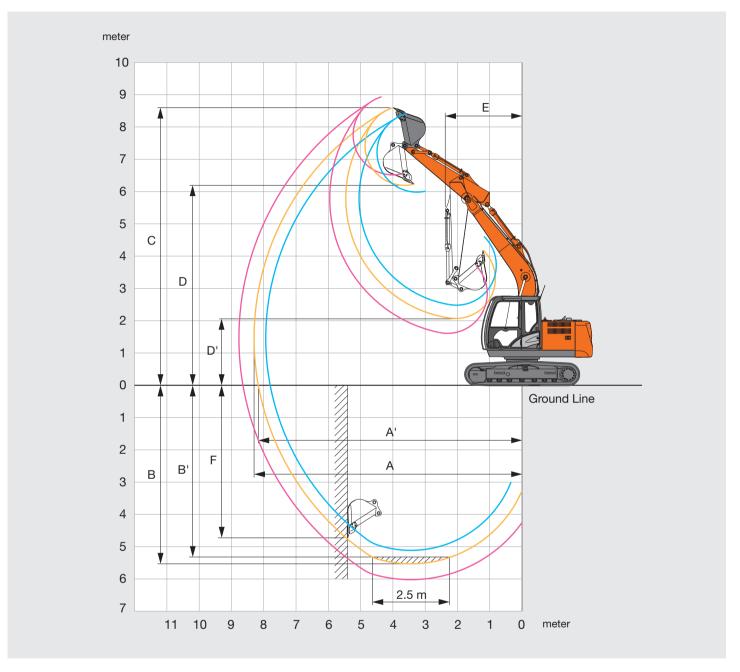
Heavy-duty service

<sup>♦</sup> Slope-finishing service

<sup>-</sup> Not applicable

# **SPECIFICATIONS**

### **WORKING RANGES**

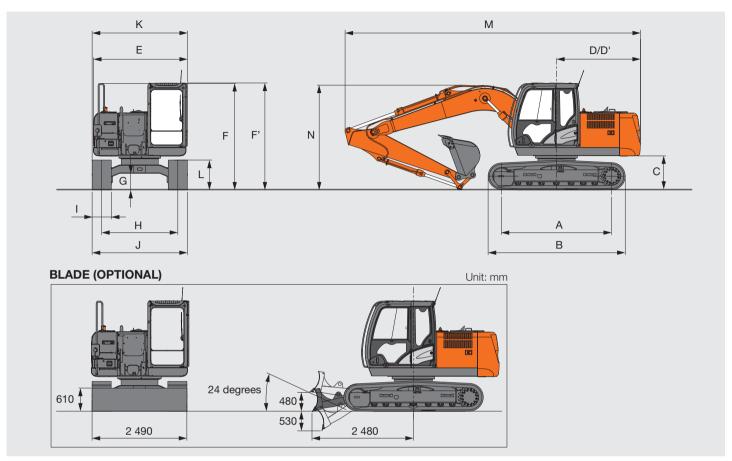


Unit: mm

			Onit: mm
		ZX130-5G	
Arm length	2.10 m	2.52 m	3.01 m
A Max. digging reach	7 940	8 300	8 770
A' Max. digging reach (on ground)	7 800	8 170	8 650
B Max. digging depth	5 120	5 540	6 030
B' Max. digging depth for 2.5 m level	4 870	5 310	5 840
C Max. cutting height	8 400	8 600	8 930
D Max. dumping height	5 990	6 190	6 520
D' Min. dumping height	2 490	2 070	1 610
E Min. swing radius	2 350	2 400	2 620
F Max. vertical wall digging depth	4 450	4 750	5 220

Excluding track shoe lug

### DIMENSIONS



Unit: mm

	Office from
	ZX130-5G
A Distance between tumblers	2 880
B Undercarriage length	3 580
C Counterweight clearance	840
D Rear-end swing radius	2 190
D' Rear-end length	2 190
E Overall width of upperstructure	2 490
F Overall height of cab	2 790
F' Overall height of upperstructure	2 790
G Min. ground clearance	410
H Track gauge	1 990
I Track shoe width	500
J Undercarriage width	2 490
K Overall width	2 490
L Track height with triple grouser shoes	780
M Overall length	
With 2.10 m arm	7 700
With 2.52 m arm	7 700
With 3.01 m arm	7 710
N Overall height of boom	
With 2.10 m arm	2 630
With 2.52 m arm	2 750
With 3.01 m arm	2 740

<sup>\*</sup> Excluding track shoe lug G: Triple grouser shoe

# **LIFTING CAPACITIES (Without Bucket)**

\*4 120

\*7 180

-3.0

\*4 120

\*7 180

8 730

\*8 440

\*6 120

5 200

5 250

5 460

4 350

4 360

\*3 780

2 840

2 840

2 990

2 850

2 880

1 910

1 940

2 340

2 860

\*3 770

1 580

1 920

2 990

6.92

6.04

4.50

ZX130-5G								👸 Rat	ing over-fro	nt 🗀 F	Rating over-	side or 360	degrees	Unit : kg
	Load		Load radius At max. reach										h	
Conditions	point	1.5	5 m	3.0	) m	4.5	5 m	6.0	6.0 m		5 m	At max. reach		1
	height m	ů		ů		ů		ů		ů		ů	<b>©</b>	meter
Boom 4.60 m	4.5					*3 990	3 480					*2 790	2 210	5.96
Arm 2.10 m	3.0			*6 780	6 140	*4 750	3 310	3 090	2 140			2 710	1 870	6.52
counterweight 2 400 kg	1.5					4 630	3 100	3 010	2 060			2 550	1 750	6.71
shoe 500 mm	0 (Ground)			*5 620	5 340	4 480	2 960	2 940	2 000			2 610	1 780	6.54
	-1.5	*4 890	*4 890	*8 890	5 360	4 440	2 930	2 940	2 000			2 940	2 000	6.00
	-3.0			*7 280	5 490	4 520	3 000					3 940	2 650	4.95
	-4.5													
Boom 4.60 m	4.5					*3 590	3 530	3 170	2 210			*2 320	2 000	6.36
Arm 2.52 m	3.0			*5 930	*5 930	*4 390	3 340	3 110	2 150			*2 310	1 720	6.90
counterweight 2 400 kg	1.5			*8 090	5 610	4 650	3 110	3 010	2 060			2 350	1 610	7.07
shoe 500 mm	0 (Ground)			*6 520	5 320	4 470	2 950	2 920	1 980			2 390	1 630	6.92
	-1.5	*4 660	*4 660	8 820	5 280	4 400	2 880	2 890	1 950			2 650	1 800	6.40
	-3.0	*8 560	*8 560	*7 890	5 380	4 440	2 920					3 380	2 280	5.44
	-4.5													
Boom 4.60 m	6.0											*2 140	*2 140	5.97
Arm 3.01 m	4.5					*3 110	*3 110	*3 160	2 240			*2 000	1 760	6.88
counterweight 2 400 kg	3.0			*4 920	*4 920	*3 930	3 390	3 120	2 160			*1 990	1 530	7.38
shoe 500 mm	1.5			*7 740	5 750	4 690	3 140	3 010	2 060	2 130	1 450	*2 090	1 440	7.54
	0 (Ground)			*7 120	5 310	4 460	2 940	2 900	1 960			2 140	1 450	7.39
														1

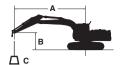
ZX130-5G Blade	Load	,				Load	radius		ing over-fro			side or 360		
Conditions	point	1.5		3.0 m 4.5 m			6.0 m		7.5	7.5 m		At max. reach		
Conditions	height m	ů		ů		ů		ů	<b>©</b>	Ů		ů	<b>•</b>	meter
Boom 4.60 m	4.5					*3 990	3 740					*2 790	2 390	5.96
Arm 2.10 m	3.0			*6 780	6 600	*4 750	3 570	3 050	2 320			2 670	2 040	6.52
counterweight 2 400 kg	1.5					4 560	3 360	2 960	2 240			2 510	1 910	6.71
shoe 500 mm	0 (Ground)			*5 620	*5 620	4 410	3 220	2 900	2 180			2 570	1 940	6.54
	-1.5	*4 890	*4 890	8 780	5 820	4 370	3 190	2 900	2 180			2 900	2 180	6.00
	-3.0			*7 280	5 950	4 450	3 260					3 880	2 880	4.95
	-4.5													
Boom 4.60 m	4.5					*3 590	*3 590	3 130	2 390			*2 320	2 160	6.36
Arm 2.52 m	3.0			*5 930	*5 930	*4 390	3 600	3 060	2 330			*2 310	1 870	6.90
counterweight 2 400 kg	1.5			*8 090	6 070	4 590	3 370	2 960	2 240			2 310	1 760	7.07
shoe 500 mm	0 (Ground)			*6 520	5 780	4 400	3 210	2 880	2 160			2 350	1 780	6.92
	-1.5	*4 660	*4 660	8 690	5 740	4 330	3 140	2 850	2 130			2 610	1 960	6.40
	-3.0	*8 560	*8 560	*7 890	5 840	4 370	3 180					3 330	2 480	5.44
	-4.5													
Boom 4.60 m	6.0											*2 140	*2 140	5.97
Arm 3.01 m counterweight 2 400 kg shoe 500 mm	4.5					*3 110	*3 110	*3 160	2 420			*2 000	1 910	6.88
	3.0			*4 920	*4 920	*3 930	3 650	3 080	2 340			*1 990	1 670	7.38
	1.5			*7 740	6 210	4 620	3 400	2 960	2 240	2 100	1 590	2 080	1 580	7.54
	0 (Ground)			*7 120	5 770	4 390	3 200	2 860	2 140			2 110	1 590	7.39
	-1.5	*4 120	*4 120	8 600	5 660	4 280	3 100	2 800	2 090			2 300	1 730	6.92
	-3.0	*7 180	*7 180	*8 440	5 710	4 290	3 100	2 830	2 120			2 810	2 100	6.04
	-4.5			*6 120	5 920	*3 780	3 250					*3 770	3 250	4.50

Notes: 1. Ratings are based on ISO 10567.

- 2. Lifting capacity does not exceed 75% of tipping load with the machine on firm, level ground or 87% full hydraulic capacity.

  3. The load point is the center-line of the bucket pivot mounting pin on the arm.
- 4. \*Indicates load limited by hydraulic capacity.
  5. 0 m = Ground.

For lifting capacities, subtract bucket and quick hitch weight from lifting capacities without bucket.



A: Load radius B: Load point height

C: Lifting capacity

ZX130-5G Blade	(on ground	Rating over-front	Rating over-	side or 360 degrees	Unit : kg
	Load	Load radius		At may room	h

	Load		Load radius									At max. reach		
Conditions	point	1.5	5 m	3.0	) m	4.5	5 m	6.0	) m	7.5	5 m	A	IIIax. Ieaci	
	height m	ů		ů		ů		ů	<b>©</b>	ů		ů	<b>©</b>	meter
Boom 4.60 m	4.5					*3 990	3 740					*2 790	2 390	5.96
Arm 2.10 m	3.0			*6 780	6 600	*4 750	3 570	*4 030	2 320			*2 760	2 040	6.52
counterweight 2 400 kg	1.5					*5 660	3 360	*4 370	2 240			*2 900	1 910	6.71
shoe 500 mm	0 (Ground)			*5 620	*5 620	*6 170	3 220	*4 560	2 180			*3 260	1 940	6.54
	-1.5	*4 890	*4 890	*8 890	5 820	*6 040	3 190	*4 030	2 180			*4 020	2 180	6.00
	-3.0			*7 280	5 950	*4 940	3 260					*4 220	2 880	4.95
	-4.5													
Boom 4.60 m	4.5					*3 590	*3 590	*3 360	2 390			*2 320	2 160	6.36
Arm 2.52 m	3.0			*5 930	*5 930	*4 390	3 600	*3 790	2 330			*2 310	1 870	6.90
counterweight 2 400 kg	1.5			*8 090	6 070	*5 380	3 370	*4 190	2 240			*2 440	1 760	7.07
shoe 500 mm	0 (Ground)			*6 520	5 780	*6 040	3 210	*4 490	2 160			*2 730	1 780	6.92
	-1.5	*4 660	*4 660	*9 190	5 740	*6 110	3 140	*4 420	2 130			*3 320	1 960	6.40
	-3.0	*8 560	*8 560	*7 890	5 840	*5 360	3 180					*4 100	2 480	5.44
	-4.5													
Boom 4.60 m	6.0											*2 140	*2 140	5.97
Arm 3.01 m	4.5					*3 110	*3 110	*3 160	2 420			*2 000	1 910	6.88
counterweight 2 400 kg shoe 500 mm	3.0			*4 920	*4 920	*3 930	3 650	*3 480	2 340			*1 990	1 670	7.38
	1.5			*7 740	6 210	*4 990	3 400	*3 950	2 240	*2 260	1 590	*2 090	1 580	7.54
	0 (Ground)			*7 120	5 770	*5 820	3 200	*4 350	2 140			*2 300	1 590	7.39
	-1.5	*4 120	*4 120	*8 910	5 660	*6 100	3 100	*4 450	2 090			*2 730	1 730	6.92
	-3.0	*7 180	*7 180	*8 440	5 710	*5 660	3 100	*3 870	2 120			*3 650	2 100	6.04
	-4.5			*6 120	5 920	*3 780	3 250					*3 770	3 250	4.50

# **EQUIPMENT**

Standard and optional equipment may vary by country, so please consult your Hitachi dealer for details.

	ZX130-5G
ENGINE	
Air cleaner double filters	•
Auto idle system	•
Cartridge-type engine oil filter	•
Cartridge-type fuel pre-filter	•
Cartridge-type fuel main filter	•
Dry-type air filter with evacuator valve (with air filter restriction indicator)	•
ECO/PWR mode control	•
Fan guard	•
Water separator	•
Pre-cleaner	0
Dust-Proof net	•
Radiator reserve tank	•
50 A alternator	•

HYDRAULIC SYSTEM	
Auto power lift	•
Control valve with main relief valve	•
High performance full flow filter	•
Pilot filter	•
Power boost	•
Suction filter	•
One extra port for control valve	•
Work mode selector	•

: Standard equipment	: Optional equipme
CAB	ZX130-5G
All-weather sound suppressed steel cab	•
AM-FM radio with 2 speakers	•
Ashtray	•
Auto control air conditioner	0
Cab (Center pillar reinforced structure)	•
Drink holder	•
Drink holder with hot & cool	•
Electric double horn	•
Engine shut-off lever	•
Evacuation hammer	•
Fire extinguisher bracket	0
Floor mat	•
Footrest	•
Front window washer	•
Front windows on upper, lower and left side can be opened	•
Lower cab front guard	0
Upper cab front guard	0
Glove compartment	•
Hot & cool box	•
Intermittent windshield wipers	•
LED room light	•
OPG top guard Level I (ISO10262) compliant cab	•
Pilot control shut-off lever	•
Rear tray	•
Retractable seat belt	•
ROPS (ISO12117-2: 2008) compliant cab	0
Rubber radio antenna	•
Seat : Fabric seat	•
Seat : mechanical suspension seat	0
Seat : air suspension seat with heater	0
Seat adjustment part : backrest, armrest, height and angle, slide forward / back	•
Short wrist control levers	•
4 fluid-filled elastic mounts	•
24V cigarette lighter	•

	ZX130-5G
MONITOR SYSTEM	
Alarm buzzers: overheat, engine oil pressure	•
Alarms: overheat, engine warning, engine oil pressure, alternator, minimum fuel level, hydraulic filter restriction, air filter restriction, etc	•
Display of meters: coolant temperature, hour, clock	•
Other displays: work mode, auto-idle, glow, rearview monitor, operating conditions, etc	•

LIGHTS	
Additional cab roof front lights	0
Additional boom light	0
2 working lights	•

UPPER STRUCTURE	
Electric fuel refilling pump	0
Gap filled radiator	•
Fuel level float	•
Hydraulic oil level gauge	•
Rear view mirror (right & left side)	•
Swing parking brake	•
Tropical cover	•
Tool box	•
Undercover	•
6.0 mm reinforced undercover	0
2 400 kg counterweight	•
2 x 55 Ah batteries	•

	ZX130-5G
UNDERCARRIAGE	
Blade	0
Bolt-on sprocket	•
Reinforced idler bracket	0
Reinforced track links with pin seals	•
Travel motor covers	•
Travel parking brake	•
6.0 mm reinforced track undercover	0
Hydraulic track adjuster	•
Upper and lower rollers	•
Reinforced upper rollers (2pc)	0
1 track guard	0
2 track guards	0
Reinforced track guard	0
500 mm triple grouser shoes	0
600 mm triple grouser shoes	•
700 mm triple grouser shoes	0

FRONT ATTACHMENTS	
Centralized lubrication system	•
Dirt seal on all bucket pins	•
Flanged pin	•
HN bushing	•
Link A	•
Link B	•
Reinforced resin thrust plate	•
WC (tungsten-carbide) thermal spraying	•
0.45 m³ bucket (ISO heaped)	0
0.45 m³ bucket (ISO heaped) (side pin type for Point tooth)	0
0.50 m³ bucket (ISO heaped)	•
0.50 m³ bucket (ISO heaped) (side pin type for Point tooth)	0
2.10 m arm	0
2.52 m arm	0
3.01 m arm	•
4.60 m boom	•
4.60 m H boom	0

ATTACHMENTS	
Attachment basic piping	0
Breaker and crusher piping	0
Parts for breaker and crusher	0
2 pump combined flow for attachment basic piping	0

MISCELLANEOUS	
Lockable fuel refilling cap	•
Lockable machine covers	•
Onboard information controller	•
Skid-resistant tapes, plates and handrails	•
Standard tool kit	•
Travel direction mark on track frame	•
Global e-Service	•



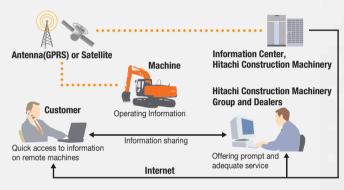
Hitachi Support Chain is a full customer support system offered after buying a Hitachi machine.



### Remote Fleet Management with Global e-Service

### Easy Access to On-Site Machines through the Internet

This on-line fleet management system allows you to access each on-site machine from a PC in your office. You can get its operating information and location to increase productivity of the fleet and reduce downtime. Operating data and log are sent to a Hitachi server for processing, and then to customer and dealers around the world. This system is available 24 hours a day, all the year around.



Note: In Some Regions, Global e-Service Is Not Available by Local Regulations.

### Main Features of Global e-Service

### **Functions**

Global e-Service provides easy access to a machine on site, conveying operating information and log, including daily operating hours, fuel level, temperatures, pressures, and likes.

### **Maintenance**

Maintenance data and log are displayed on a easy-to-read monitor screen, suggesting recommended maintenance for efficient fleet management.



### **Parts and Service**

Hitachi full customer support is available every area on the globe for full customer satisfaction through Hitachi local dealers.

### **Parts**

Hitachi Global Online Network, a parts supply system, is linked with Japan Parts Center, overseas depots and over 150 dealers abroad to deliver on-line parts information, including in-stock parts, order receptions, shipments and delivery period of over one million parts and components.

### **Genuine Hitachi Parts**

Genuine Hitachi parts, meeting Hitachi stringent quality standards, are guaranteed according to Hitachi warranty standards. The use of genuine Hitachi parts, including engine, fuel, hydraulic oil and filters, may slash running costs, and extend machine life.

### **Ground Engaging Tools (GETs)**

Hitachi provides an array of Hitachi Ground Engaging Tools developed and built for a variety of applications. Using high-

quality, well-maintained GETs will help you get customers' trust

Note: Some dealers do not handle Hitachi GETs.

### **Remanufactured Components**

Hitachi components are remanufactured according to the stringent remanufacturing standards at factories around the world. They have high quality equivalent to new ones, and backed up by Hitachi warranty system.

Note: Some dealers do not handle Hitachi Remanufactured Components.

### Service

### **Extended Warranty — HELP**

Hitachi Standard Warranty System is available on all new Hitachi machines. In addition, Hitachi offers Hitachi Extended Life Programs (HELPs) to suit customer expectations –







### **Hitachi Environmental Vision 2025**

The Hitachi Group released the Environmental Vision 2025 to curb annual carbon dioxide emissions. The Group is committed to global production while reducing environmental impact in life cycles of all products, and realizing a sustainable society by tackling three goals — prevention of global warming, conservation of resources, and preservation of ecosystem.

### **Reducing Environmental Impact by New ZAXIS**

Hitachi makes a green way to cut carbon emissions for global warming prevention according to LCA\*. New ZAXIS utilizes lots of technological advances, including the new ECO mode, and Isochronous Control. Hitachi has long been committed to recycling of components, such as aluminum parts in radiators and oil cooler. Resin parts are marked for recycling.

\*Life Cycle Assessment – ISO 14040



Before using a machine with a satellite communication system, please make sure that the satellite communication system complies with local regulations, safety standards and legal requirements. If not so, please make modifications accordingly.

These specifications are subject to change without notice.

Illustrations and photos show the standard models, and may or may not include optional equipment, accessories, and all standard equipment with some differences in color and features.

Before use, read and understand the Operator's Manual for proper operation.

Hitachi Construction Machinery
 Asia and Pacific Pte. Ltd.

www.hitachicm.com.sg

KS-EN241HMAP-P

19.06 (YS/YM.,BJ3)