HITACHI

Reliable solutions





HYDRAULIC EXCAVATOR

Model Code: ZX70-5G / ZX70LC-5G
Engine Rated Power: 42.4 kW (56.9 HP)
Operating Weight: ZX70-5G: 6 650 - 6 950 kg
: ZX70LC-5G: 6 710 - 7 020 kg
Backhoe Bucket: ISO Heaped: 0.13 - 0.33 m³







More Production with Less Fuel

- · 7% less fuel consumption
- · 22% more engine torque
- · Improved heat balance
- · Low-effort pilot lever



Operator ComfortPage 6

- Comfortable operating environment
- · Full-auto air conditioner (Standard)
- · CRES cab



Highest Criteria of Sturdiness and Durability

Page 7

- · WC thermal spraying at arm-bucket joint
- · Reinforced bucket (Optional)
- · 4-side reinforced arm (Optional)
- · Track frame undercover (Optional)



Hitachi Heritage of High Maintainability

- · Fuel double-filters (Standard)
- · Dust-proof indoor net
- · Easy-to-clean big fuel tank
- · Battery disconnect switch (Optional)



Hitachi Support Chain

· Parts and service

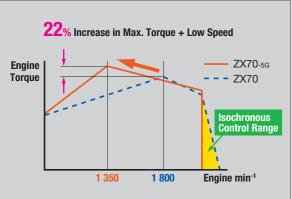


Note: The pictured ZX70 is equipped with an optional blade.

More Production with Less Fuel. Meeting Two Competing Needs



New electronically-controlled engine



Engine torque vs. engine min-



7% Down Fuel Consumption*

Hitachi fuel-saving technology is more evolved than ever. The electronically controlled engine can curb fuel consumption behind the electronic governor, clutch fan, and isochronous control, which is one of fuel-saving technologies that can automatically control engine rpm through the electronic governor. This can suppress wasteful engine speed increase when big output is not needed, leading to less fuel consumption.

*Hitachi measurements in P mode under standard digging test conditions

22% Up Engine Torque

The new engine is designed to increase its maximum torque to keep running without speed drop at high altitudes with thin air and in hot summer season. At its maximum torque, the speed is kept low to ensure stable performance even under heavy loads.

Improved Heat Balance

Even at high temperatures in summer or in continuous long hours operation, the ZX70 can lessen overheating, as cooling efficiency increases: heat balance is up 4% in engine coolant, and up 12% in hydraulic oil, compared to the conventional.

Low-Effort Pilot Lever

The new fingertip-control pilot lever reduces operator fatigue in long hours operation. This pilot lever resembles the one proven on the ZX200 in the larger class.











own equipped with an optional 4-side rainforced arm and pre-clean

Enhanced Operator Comfort with Refined Controls and Cab Interior

Highest Criteria of Sturdiness and **Durability Gives Higher Productivity**



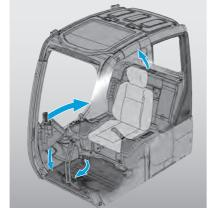


Comfortable Operating Environment

The cab is improved to enhance operator comfort and controllability. The monitor panel is positioned for easy reading from the operator. Twin analog meters are easy to read operating status. The simple-to-control switch panel is within easy reach. The comfortable vinyl-made operator seat is provided with a headrest and armrests, and is precisely adjustable to operator's build. It can be reclined and slid for pleasant positioning.

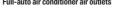
Monitor panel indicators are shown lit for demonstration. Auto Idle and indicators disable







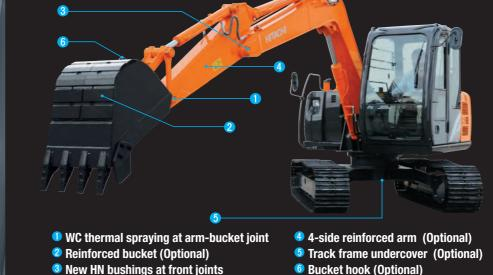
The full-auto air conditioner can keep preset in-cab temperatures by blowing fresh air. Air flow and outlets are adjusted automatically. Bi-level air flow makes it possible to warm leg space and cool head space simultaneously.











Neutral engine start system

New HN bushing

The pilot control shut-off lever is provided with a neutral engine start system that permits engine starting only when the pilot control shut-off lever is in Lock position.

CRES* Cab

The CRES cab is reinforced with high-rigidity steel tubes at corners to significantly increase strength and rigidity for higher safety.

*CRES: Corner Reinforced Structure

WC Thermal Spraying at Arm-Bucket Joint

WC (Tungsten-Carbide) thermal spraying is applied on surfaces of the arm-bucket joint to form hardening layers to reduce wear and jerking significantly.

Reinforced Bucket (Optional)

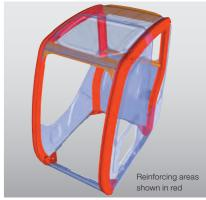
The flat bottom type bucket protects its welds with wear plate. The 0.28 m³ reinforced bucket is provided optional with reinforcing plates at its bottom.

4-Side Reinforced Arm (Optional)

The arm top is strengthened with reinforcing plates on its four sides to withstand high loads.

Track Frame Undercover (Optional)

The track frame bottom is protected with a full-length undercover against obstacles.













Hitachi Heritage of High Maintainability to Reduce Downtime

Fuel Double-Filters (Standard)

Fuel double-filters are utilized in a fuel line from fuel tank to engine to avoid plugging. Also, a solenoid fuel pump is provided standard to release air if water is mixed in fuel or fuel runs out.

Dust-Proof Indoor Net

The radiator is provided with a detachable dust protective net at its front to avoid dust entry. The net is made of three-split type for easy, quick servicing. An air nozzle port at the radiator top facilitates cleaning.

Easy-to-Clean Big Fuel Tank

The fuel tank has the ample capacity of 135 litters. Its inlet is sealed with a keyed cap for water proof type. At the bottom of the fuel tank a drain cock, which serves to easily discharge contaminants inside, and a bolted cleaning port for easy opening and cleaning.

Battery Disconnect Switch (Optional)

This battery disconnect switch is provided to avoid battery discharging and protect harnesses when the machine is not in use in winter or in long-term storage.





Hitachi Support Chain is a full customer support system offered after buying a Hitachi machine.

Parts and Service

Hitachi full customer support is available every area on the globe for full customer satisfaction through Hitachi local dealers.

Parts

Hitachi Global Online Network, a parts supply system, is linked with Japan Parts Center, overseas depots and over 150 dealers abroad to deliver on-line parts information, including in-stock parts, order receptions, shipments and delivery period of over one million parts and components.

Genuine Hitachi Parts

Genuine Hitachi parts, meeting Hitachi stringent quality standards, are guaranteed according to Hitachi warranty standards. The use of genuine Hitachi parts, including engine, fuel, hydraulic oil and filters, may slash running costs, and extend machine life.

Ground Engaging Tools (GETs)

Hitachi provides an array of Hitachi Ground Engaging Tools developed and built for a variety of applications. Using high-quality, well-maintained GETs will help you get customers' trust.

Note: Some dealers do not handle Hitachi GETs

Remanufactured Components

Hitachi components are remanufactured according to the stringent remanufacturing standards at four factories around the world. They have high quality equivalent to new ones, and backed up by Hitachi warranty system.

Note: Some dealers do not handle Hitachi Remanufactured Components.

Service

Extended Warranty — HELP

Hitachi Standard Warranty System is available on all new Hitachi machines. In addition, Hitachi offers Hitachi Extended Life Programs (HELPs) to suit customer expectations – protecting machines under tough operating conditions, avoiding unexpected downtime, and reducing repair costs.

Note: Warranty conditions vary by equipment.

Diagnostic Tools — Maintenance Pro

Electronic control system needs quick on-site solutions, apart from mechanical repairs. Hitachi's Maintenance Pro can diagnose machine failures in a short time by plugging a PC into a failed machine.

Technical Training

On-site servicing matters despite locations to keep the machine at peak performance and reduce downtime.

Technical Training Center (TTC), located in Japan, educates and trains service technicians and service support personnel coming from Hitachi dealers and factories on the globe according to the international training programs.



SPECIFICATIONS

 ENGINE

 Model
 Yanmar 4TNV98-AVHBW (CHN Stage II)

 Type
 4-cycle water-cooled, direct injection

 No. of cylinders
 4

 Rated power
 4

 ISO 9249, net
 42.4 kW (56.9 HP) at 2 100 min⁻¹ (rpm)

 SAE J1349, net
 42.4 kW (56.9 HP) at 2 100 min⁻¹ (rpm)

 Maximum torque
 236 Nm (24.1 kgfm) at 1 350 min⁻¹ (rpm)

 Piston displacement
 3.318 L

 Bore and stroke
 98 mm x 110 mm

 Batteries
 2 x 12 V / 52 Ah

HYDRAULIC SYSTEM

Hydraulic Pumps

Hydraulic Motors

Travel	2 variable displacement axial piston motors
Swina	1 avial niston motor

Relief Valve Settings

Implement circuit	26.0 MPa (265 kgf/cm²)
Swing circuit	22.6 MPa (230 kgf/cm²)
Travel circuit	31.4 MPa (325 kgf/cm²)
Pilot circuit	3.9 MPa (40 kgf/cm ²)

Hydraulic Cylinders

	Quantity	Bore	Rod diameter
Boom	1	115 mm	65 mm
Arm	1	95 mm	60 mm
Bucket	1	85 mm	55 mm
Blade (Optional)	1	120 mm	70 mm

UPPERSTRUCTURE

Revolving Frame

D-section frame skirt for resistance to deformation.

Swing Device

Axial piston motor with planetary reduction gear is bathed in oil. Swing circle is single-row. Swing parking brake is spring-set/hydraulic-released disc type.

Operator's Cab

Independent spacious cab, 1 005 mm wide by 1 675 mm high, conforming to ISO* Standards.

* International Organization for Standardization

UNDERCARRIAGE

Tracks

Heat-treated connecting pins with dirt seals. Hydraulic (grease) track adjusters with shock-absorbing recoil springs.

Numbers of Rollers and Shoes on Each Side

Upper roller	1
Lower rollers	5
Track shoes	38 : ZX70-5G
	40 : ZX70LC-50

Travel Device

Each track driven by 2-speed axial piston motor. Parking brake is spring-set/hydraulic-released disc type. Automatic transmission system: High-Low.

Maximum traction force .. 47.8 kN (4 870 kgf)

Gradeability 70% (35 degree) continuous

SERVICE REFILL CAPACITIES

Fuel tank	135.0 L
Engine coolant	8.0 L
Engine oil	
Travel device (each side)	
Hydraulic system	
Hydraulic oil tank	

WEIGHTS AND GROUND PRESSURE

Operating weight and Ground pressure

	Shoe width	ZX70-5G				ZX70LC-5G			
Shoe type	Shoe width	Arm 1	1.62 m	Arm 2.12 m		Arm 1.62 m		Arm 2.12 m	
	mm	kg	kPa(kgf/cm²)	kg	kPa(kgf/cm²)	kg	kPa(kgf/cm²)	kg	kPa(kgf/cm²)
Triple grouper	450	6 650	31 (0.31)	6 690	31 (0.32)	6 710	29 (0.30)	6 750	29 (0.30)
Triple grouser 60	600	6 810	24 (0.24)	6 850	24 (0.24)	6 880	22 (0.23)	6 920	23 (0.23)
Triangular	500	6 830	28 (0.28)	6 870	29 (0.29)	6 900	27 (0.27)	6 940	27 (0.28)
mangular	700	6 950	21 (0.21)	6 990	21 (0.21)	7 020	20 (0.20)	7 060	20 (0.20)
Flat	450	6 810	31 (0.32)	6 850	32 (0.32)	6 880	30 (0.30)	6 920	30 (0.31)

Including bucket 0.28 m³ (ISO heaped) weight (211 kg) and counterweight (800 kg).

BUCKET AND ARM DIGGING FORCES

Arm length	1.62 m	2.12 m
Bucket digging force ISO	55.0 kN (5 600 kgf)	55.0 kN (5 600 kgf)
Bucket digging force SAE : PCSA	47.0 kN (4 800 kgf)	47.0 kN (4 800 kgf)
Arm crowd force ISO	38.0 kN (3 900 kgf)	32.0 kN (3 300 kgf)
Arm crowd force SAE : PCSA	36.0 kN (3 700 kgf)	31.0 kN (3 200 kgf)

BACKHOE ATTACHMENTS

Boom and arms are of welded, box-section design.

Bucket is of welded steel structure. Bucket clearance adjust mechanism provided on the bucket joint bracket.

Buckets

Data in () are for ZX70LC-5G.

						Data III () are for Bri elected.
Capacity	Width		No. of	No. of	Recomm	nendation
ISO heaped	Without side cutters	With side cutters	teeth	Weight	Arm 1.62 m	Arm 2.12 m
0.13 m ³	360 mm	450 mm	3	141 kg	©	©
0.17 m ³	450 mm	540 mm	3	168 kg	©	©
0.19 m ³	500 mm	590 mm	3	175 kg	©	©
0.23 m ³	560 mm	650 mm	3	186 kg	©	©
0.28 m ³	660 mm	750mm	4	211 kg	©	○ (©)
0.33 m ³	770 mm	860mm	5	230 kg	○ (©)	_
*1 0.28 m ³	660 mm	750mm	4	256 kg	©	*2 🔾
Slope-finishing blade; With 750	Slope-finishing blade; With 750 mm, Length 1 500 mm				♦	

^{*1} Reinforced bucket

^{*2} With 600 mm / 700 mm shoes only

O Suitable for materials with density of 1 600 kg/m³ or less

[♦] Slope-finishing service

Not applicable

SPECIFICATIONS

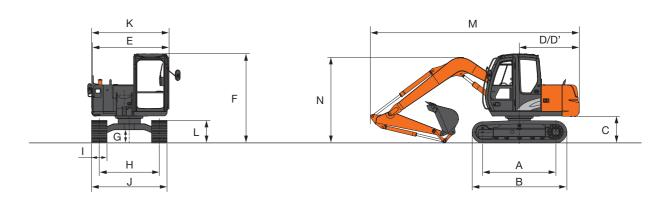
WORKING RANGES meter 8 6 5 4 3 D 2 D' 0 Ground Line 2 B' 3 5 2.5 m 6 9 8 7 6 5 4 3 2 1 0 meter 10

		Unit: mm
Arm length	1.62 m	2.12 m
A Max. digging reach	6 320	6 810
A' Max. digging reach (on ground)	6 170	6 670
*B Max. digging depth	4 170	4 670
*B' Max. digging depth for 2.5 m level	3 800	4 370
*C Max. cutting height	7 150	7 550
*D Max. dumping height	5 060	5 450
*D' Min. dumping height	2 340	1 920
E Min. swing radius	1 720	2 080
F Max. vertical wall digging depth	3 730	4 280

12

*Excluding track shoe lug

DIMENSIONS

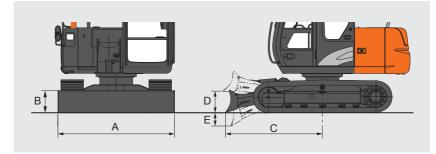


Unit: mm

	ZX7	0-5G	ZX70	LC-5G
	Arm 1.62 m	Arm 2.12 m	Arm 1.62 m	Arm 2.12 m
A Distance between tumblers	2 140	2 140	2 290	2 290
B Undercarriage length	2 765	2 765	2 920	2 920
*C Counterweight clearance	760	760	760	760
D Rear-end swing radius	1 750	1 750	1 750	1 750
D' Rear-end length	1 750	1 750	1 750	1 750
E Overall width of upperstructure	2 260	2 260	2 260	2 260
F Overall height of cab	2 600	2 600	2 600	2 600
*G Min. ground clearance	360	360	360	360
H Track gauge	1 750	1 750	1 870	1 870
I Track shoe width	G 450	G 450	G 450	G 450
J Undercarriage width	2 200	2 200	2 320	2 320
K Overall width	2 260	2 260	2 320	2 320
*L Track height with triple grouser shoes	655	655	655	655
M Overall length	6 080	6 120	6 080	6 120
N Overall height of boom	2 550	2 880	2 550	2 880

13

BLADE (Optional)



Equipped with triple grouser shoe 450 mm

A Overall width of blade	2 320 mm
B Overall height of blade	435 mm
C Blade distance	1 910 mm
*D Max. rasing height above ground	400 mm
*E Max. lowering depth from ground	280 mm
*Excluding track shoe lug	

Ohaa Ohaa		ZX7	0-5G	ZX70LC-5G		
Shoe type	Shoe width	Oprerating weight	Ground pressure	Oprerating weight	Ground pressure	
Triple grouser	450 mm	7 200 kg	33 kPa (0.34 kgf/cm²)	7 260 kg	32 kPa (0.32 kgf/cm²)	

Including bucket 0.28 m³ (ISO heaped) weight (211 kg), arm 1.62 m and counterweight (800 kg).

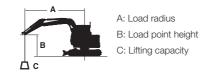
^{*} Excluding track shoe lug G: Triple grouser shoe

LIFTING CAPACITIES (Without Bucket)

Notes: 1. Ratings are based on ISO 10567.

- Lifting capacity does not exceed 75% of tipping load with the machine on firm, level ground or 87% full hydraulic capacity.
- 3. The load point is the center-line of the bucket pivot mounting pin on the arm.
- *Indicates load limited by hydraulic capacity.
- 5. 0 m = Ground.

For lifting capacities, subtract bucket and quick hitch weight from lifting capacities without bucket.



ZX70- 5G	70-5G Pating over-front								de or 360 degrees	Unit : kg	
	Load			Load	radius				At max. reach		
Conditions	point	1.5 m		3.0 m		4.5	5 m		At max. reach		
	height m	ů	-	ů	©	ů		ů		meter	
Boom 3.72 m	4.5			*1 620	*1 620			*1 560	1 540	4.20	
Arm 1.62 m Counterweight	3.0			*2 180	*2 180	1 650	1 360	1 400	1 150	5.00	
800 kg Grouser shoe	1.5			2 900	2 310	1 580	1 290	1 260	1 030	5.30	
450 mm	0 (Ground)			2 770	2 190	1 530	1 240	1 300	1 060	5.10	
	-1.5	*4 420	*4 420	2 770	2 180			1 580	1 280	4.40	

ZX70- 5G		Rating over-sic	de or 360 degree	s Unit : kç							
Canditions	Load point	1.5	5 m		radius) m	4.5	5 m	At max. reach			
Conditions	height m	ů		Ů		ů	©	ů	©	meter	
Boom 3.72 m	4.5					*1 490	1 420	*1 320	1 270	4.80	
Arm 2.12 m Counterweight	3.0			*1 820	*1 820	*1 620	1 390	1 220	1 000	5.50	
800 kg Grouser shoe	1.5			*2 790	2 370	1 600	1 310	1 110	910	5.80	
450 mm	0 (Ground)			*2 790	2 200	1 530	1 240	1 130	920	5.60	
	-1.5	*3 550	*3 550	2 740	2 160	1 510	1 220	1 320	1 080	5.00	
	-3.0	*4 990	*4 990	*2 790	2 220			2 060	1 660	3.70	

ZX70-5G, Blade	ZX70-5G, Blade on Ground Pating over-front Rating over-side or 360 degrees													
	Load			Load	radius				At max, reach					
Conditions	point	1.5 m		3.0 m		4.5	5 m		At max. reach					
	height m	ů	-	ů	-	ů	@	ů	-	meter				
Boom 3.72 m	4.5			*1 620	*1 620			*1 560	*1 560	4.20				
Arm 1.62 m Counterweight	3.0			*2 180	*2 180	*1 820	1 420	*1 490	1 200	5.00				
800 kg Grouser shoe	1.5			*3 090	2 420	*2 090	1 360	*1 580	1 080	5.30				
450 mm				*3 520	2 300	*2 300	1 300	*1 860	1 110	5.10				
	-1.5	*4 420	*4 420	*3 350	2 290			*2 190	1 350	4.40				

ZX70- _{5G} , Blade	on Ground					🛅 Rating	over-front	Rating over-side or 360 degrees Unit :				
Conditions	Load point	1.4	5 m	1	radius) m	4.5	5 m	- At max. reach				
Conditions	height m	ů		ů		ů	-	ů	©	meter		
Boom 3.72 m	4.5					*1 490	1 490	*1 320	*1 320	4.80		
Arm 2.12 m Counterweight	3.0			*1 820	*1 820	*1 620	1 450	*1 270	1 050	5.50		
800 kg Grouser shoe	1.5			*2 790	2 480	*1 950	1 370	*1 330	960	5.80		
450 mm	0 (Ground)			*3 420	2 310	*2 230	1 310	*1 510	970	5.60		
	-1.5	*3 550	*3 550	*3 470	2 270	*2 250	1 280	*1 960	1 130	5.00		
	-3.0	*4 990	*4 990	*2 790	2 330			*2 130	1 740	3.70		

14

ZX70-5G, Blade above Ground Rating over-front Rating over-side or 360 degrees Unit: kg Load radius Load At max. reach point 3.0 m 4.5 m 1.5 m Conditions height ů ů ů meter Boom 3.72 m 4.5 *1 620 *1 620 *1 560 *1 560 4.20 Arm 1.62 m 3.0 *2 180 *2 180 1 580 1 420 1 340 1 200 5.00 Counterweight 1.5 2 780 2 420 1 510 1 360 1 200 1 080 5.30 Grouser shoe 450 mm 0 (Ground) 2 650 2 300 1 460 1 300 1 240 1 110 5.10 -1.5 *4 420 *4 420 2 650 2 290 1 510 1 350 4.40

ZX70-5G, Blade	above Grou	nd				Rating over-front Ating over-side or 360 degrees Unit:					
Conditions	Load point	1.5	5 m		radius) m	4.5	5 m	At max. reach			
Coriditions	height m	ů		ů		ů		ů		meter	
Boom 3.72 m	4.5					*1 490	1 490	*1 320	*1 320	4.80	
Arm 2.12 m Counterweight	3.0			*1 820	*1 820	1 620	1 450	1 160	1 050	5.50	
800 kg Grouser shoe	1.5			*2 790	2 480	1 530	1 370	1 060	960	5.80	
450 mm	0 (Ground)			2 670	2 310	1 460	1 310	1 080	970	5.60	
	-1.5	*3 550	*3 550	2 620	2 270	1 440	1 280	1 260	1 130	5.00	
	-3.0	*4 990	*4 990	2 690	2 330			1 970	1 740	3.70	


LIFTING CAPACITIES (Without Bucket)

Notes: 1. Ratings are based on ISO 10567.

- 2. Lifting capacity does not exceed 75% of tipping load with the machine on firm, level ground or 87% full hydraulic capacity.

 3. The load point is the center-line of the bucket pivot mounting pin on the arm.
- 4. *Indicates load limited by hydraulic capacity.
 5. 0 m = Ground.

For lifting capacities, subtract bucket and quick hitch weight from lifting capacities without bucket.



ZX70LC-5G			over-front	Rating over-sic	le or 360 degrees	unit : kg						
	Load point				radius				At max. reach			
Conditions	height	1.5	m	3.0 m		4.5 m						
	m	ů		ů	•	ů		ů		meter		
Boom 3.72 m	4.5			*1 620	*1 620			*1 560	*1 560	4.20		
Arm 1.62 m Counterweight	3.0			*2 180	*2 180	1 810	1 470	*1 490	1 250	5.00		
800 kg Grouser shoe	1.5			*3 090	2 540	1 740	1 410	1 380	1 120	5.30		
450 mm	0 (Ground)			3 120	2 420	1 690	1 350	1 430	1 150	5.10		
	-1.5	*4 420	*4 420	3 110	2 410			1 750	1 400	4.40		

ZX70LC-5G		Rating over-sic	de or 360 degree:	s Unit : kg							
Conditions	Load point	1.5	i m	1	radius) m	4.5	5 m	At max. reach			
Conditions	height m	ů		ů		ů		ů		meter	
Boom 3.72 m	4.5					*1 490	*1 490	*1 320	*1 320	4.80	
Arm 2.12 m Counterweight	3.0			*1 820	*1 820	*1 620	1 510	*1 270	1 090	5.50	
800 kg Grouser shoe	1.5			*2 790	2 610	1 760	1 430	1 220	990	5.80	
450 mm	0 (Ground)			3 130	2 430	1 690	1 360	1 250	1 010	5.60	
	-1.5	*3 550	*3 550	3 080	2 390	1 670	1 330	1 460	1 170	5.00	
	-3.0	*4 990	*4 990	*2 790	2 450			*2 130	1 820	3.70	

ZX70LC-5G, Blad	le on Grour	over-front	Rating over-sic	de or 360 degree	s Unit : kg						
	Load			Load	radius				At max, reach		
Conditions	point	1.5 m		3.0 m		4.5	5 m	At max. reach			
	height m	ů		ů		ů		ů	©	meter	
Boom 3.72 m	4.5			*1 620	*1 620			*1 560	*1 560	4.20	
Arm 1.62 m Counterweight	3.0			*2 180	*2 180	*1 820	1 590	*1 490	1 350	5.00	
800 kg Grouser shoe	1.5			*3 090	2 740	*2 090	1 520	*1 580	1 220	5.30	
450 mm	0 (Ground)			*3 520	2 620	*2 300	1 470	*1 860	1 250	5.10	
	-1.5	*4 420	*4 420	*3 350	2 610			*2 190	1 520	4.40	

ZX70LC- _{5G} , Bla	de on Grour	nd				rating Rating	over-front 🖨	Rating over-sic	de or 360 degree	s Unit : k	
	Load			Load	radius			- At max, reach			
Conditions	point	1.5	5 m	3.0 m		4.5	5 m	At max. readi			
	height m	Ů		ů	©	ů	@	ů	©	meter	
Boom 3.72 m	4.5					*1 490	*1 490	*1 320	*1 320	4.80	
Arm 2.12 m Counterweight	3.0			*1 820	*1 820	*1 620	*1 620	*1 270	1 180	5.50	
800 kg Grouser shoe	1.5			*2 790	*2 790	*1 950	1 540	*1 330	1 080	5.80	
450 mm	0 (Ground)			*3 420	2 630	*2 230	1 470	*1 510	1 100	5.60	
	-1.5	*3 550	*3 550	*3 470	2 590	*2 250	1 450	*1 960	1 280	5.00	
	-3.0	*4 990	*4 990	*2 790	2 650			*2 130	1 970	3.70	

16

ZX70LC-5G, Bla	de above Gr	ound				🔓 Rating	over-front	Rating over-sic	le or 360 degree	s Unit : kg	
	Load			Load	radius				At many manch		
Conditions	point	1.5 m		3.0 m		4.5	5 m	At max. reach			
	height m	ů	-	ů	-	ů	-	ů	-	meter	
Boom 3.72 m	4.5			*1 620	*1 620			*1 560	*1 560	4.20	
Arm 1.62 m Counterweight	3.0			*2 180	*2 180	1 800	1 590	*1 490	1 350	5.00	
800 kg Grouser shoe	1.5			*3 090	2 740	1 730	1 520	1 370	1 220	5.30	
450 mm	0 (Ground)			3 090	2 620	1 680	1 470	1 420	1 250	5.10	
	-1.5	*4 420	*4 420	3 090	2 610			1 740	1 520	4.40	

	Load			Load	radius					
Conditions	point	1.5	5 m	3.0 m		4.5 m		At max. reach		
	height m	ů	-	ů	-	Ů		ů	-	meter
Boom 3.72 m	4.5					*1 490	*1 490	*1 320	*1 320	4.80
Arm 2.12 m Counterweight	3.0			*1 820	*1 820	*1 620	*1 620	*1 270	1 180	5.50
800 kg Grouser shoe	1.5			*2 790	*2 790	1 750	1 540	1 210	1 080	5.80
450 mm	0 (Ground)			3 110	2 630	1 680	1 470	1 240	1 100	5.60
	-1.5	*3 550	*3 550	3 060	2 590	1 650	1 450	1 450	1 280	5.00
	-3.0	*4 990	*4 990	*2 790	2 650			*2 130	1 970	3.70

EQUIPMENT

Standard and optional equipment may vary by country, so please consult your Hitachi dealer for details.

• : Standard equipment O : Optional equipment

ENGINE	
Air cleaner	•
Air cleaner double filters	•
Alternator 60 A	•
Auto idle system	•
Cartridge-type engine oil filter	•
Cartridge-type fuel pre-filter	•
Cartridge-type fuel main filter	•
Dry-type air filter with evacuator valve (with air filter restriction indicator)	•
Dust-Proof indoor net	•
Electric fuel feed pump	•
E/P mode control	•
Fan guard	•
Pre-cleaner	0
Radiator reserve tank	•
Water separator	•

HYDRAULIC SYSTEM	
Boom anti-drift valve	•
Control valve with main relief valve	•
E-P control system	•
Full-flow filter	•
One extra port for control valve	•
Pilot filter	•
Shockless valve in pilot circuit	•
Suction filter	•

All-weather sound suppressed steel cab AM-FM radio with digital clock Ashtray Auto control air conditioner Cigarette lighter 24V CRES Cab (Corner reinforced structure) Drink holder Electric horn Engine stop switch Evacuation hammer Fire extinguisher bracket Footrest Front window washer Front windows on upper, lower and left side can be opened Glove compartment Hot & cool box Intermittent windshield wipers Lower cab front guard OPG top guard Level I (ISO10262) compliant cab Pilot control shut-off lever Seat seat: fabric seat Seat: mechanical suspension seat Seat: vinyl seat Seat slide forward / back		
AM-FM radio with digital clock Ashtray Auto control air conditioner Cigarette lighter 24V CRES Cab (Corner reinforced structure) Drink holder Electric horn Engine stop switch Evacuation hammer Fire extinguisher bracket Footrest Front window washer Front windows on upper, lower and left side can be opened Glove compartment Hot & cool box Intermittent windshield wipers Lower cab front guard OPG top guard Level I (ISO10262) compliant cab Pilot control shut-off lever Seat : fabric seat Seat : mechanical suspension seat Seat adjustment part : backrest, slide forward / back	CAB	
Ashtray Auto control air conditioner Cigarette lighter 24V CRES Cab (Corner reinforced structure) Drink holder Electric horn Engine stop switch Evacuation hammer Fire extinguisher bracket Footrest Front window washer Front windows on upper, lower and left side can be opened Glove compartment Hot & cool box Intermittent windshield wipers Lower cab front guard OPG top guard Level I (ISO10262) compliant cab Pilot control shut-off lever Seat : fabric seat Seat : mechanical suspension seat Seat adjustment part : backrest, slide forward / back	All-weather sound suppressed steel cab	•
Auto control air conditioner Cigarette lighter 24V CRES Cab (Corner reinforced structure) Drink holder Electric horn Engine stop switch Evacuation hammer Fire extinguisher bracket Footrest Front window washer Front windows on upper, lower and left side can be opened Glove compartment Hot & cool box Intermittent windshield wipers Lower cab front guard OPG top guard Level I (ISO10262) compliant cab Pilot control shut-off lever Seat : fabric seat Seat : mechanical suspension seat Seat : vinyl seat Seat slide forward / back	AM-FM radio with digital clock	•
Cigarette lighter 24V CRES Cab (Corner reinforced structure) Drink holder Electric horn Engine stop switch Evacuation hammer Fire extinguisher bracket Footrest Front window washer Front windows on upper, lower and left side can be opened Glove compartment Hot & cool box Intermittent windshield wipers Lower cab front guard OPG top guard Level I (ISO10262) compliant cab Pilot control shut-off lever Seat sabric seat Seat : mechanical suspension seat Seat : vinyl seat Seat adjustment part : backrest, slide forward / back	Ashtray	•
CRES Cab (Corner reinforced structure) Drink holder Electric horn Engine stop switch Evacuation hammer Fire extinguisher bracket Floor mat Footrest Front window washer Front windows on upper, lower and left side can be opened Glove compartment Hot & cool box Intermittent windshield wipers Lower cab front guard OPG top guard Level I (ISO10262) compliant cab Pilot control shut-off lever Seat belt Seat : fabric seat Seat : winyl seat Seat adjustment part : backrest, slide forward / back	Auto control air conditioner	•
structure) Drink holder Electric horn Engine stop switch Evacuation hammer Fire extinguisher bracket Floor mat Footrest Front window washer Front windows on upper, lower and left side can be opened Glove compartment Hot & cool box Intermittent windshield wipers Lower cab front guard OPG top guard Level I (ISO10262) compliant cab Pilot control shut-off lever Seat : fabric seat Seat : mechanical suspension seat Seat : vinyl seat Seat adjustment part : backrest, slide forward / back	Cigarette lighter 24V	•
Electric horn Engine stop switch Evacuation hammer Fire extinguisher bracket Floor mat Footrest Front window washer Front windows on upper, lower and left side can be opened Glove compartment Hot & cool box Intermittent windshield wipers Lower cab front guard OPG top guard Level I (ISO10262) compliant cab Pilot control shut-off lever Seat : fabric seat Seat : mechanical suspension seat Seat : vinyl seat Seat adjustment part : backrest, slide forward / back	CRES Cab (Corner reinforced structure)	•
Engine stop switch Evacuation hammer Fire extinguisher bracket Floor mat Footrest Front window washer Front windows on upper, lower and left side can be opened Glove compartment Hot & cool box Intermittent windshield wipers Lower cab front guard OPG top guard Level I (ISO10262) compliant cab Pilot control shut-off lever Seat belt Seat : fabric seat Seat : mechanical suspension seat Seat adjustment part : backrest, slide forward / back	Drink holder	•
Evacuation hammer Fire extinguisher bracket Floor mat Footrest Front window washer Front windows on upper, lower and left side can be opened Glove compartment Hot & cool box Intermittent windshield wipers Lower cab front guard OPG top guard Level I (ISO10262) compliant cab Pilot control shut-off lever Seat belt Seat : fabric seat Seat : winyl seat Seat adjustment part : backrest, slide forward / back	Electric horn	•
Fire extinguisher bracket Floor mat Footrest Front window washer Front windows on upper, lower and left side can be opened Glove compartment Hot & cool box Intermittent windshield wipers Lower cab front guard OPG top guard Level I (ISO10262) compliant cab Pilot control shut-off lever Seat belt Seat : fabric seat Seat : mechanical suspension seat Seat : vinyl seat Seat adjustment part : backrest, slide forward / back	Engine stop switch	•
Floor mat Footrest Front window washer Front windows on upper, lower and left side can be opened Glove compartment Hot & cool box Intermittent windshield wipers Lower cab front guard OPG top guard Level I (ISO10262) compliant cab Pilot control shut-off lever Seat belt Seat : fabric seat Seat : mechanical suspension seat Seat adjustment part : backrest, slide forward / back	Evacuation hammer	•
Front window washer Front windows on upper, lower and left side can be opened Glove compartment Hot & cool box Intermittent windshield wipers Lower cab front guard OPG top guard Level I (ISO10262) compliant cab Pilot control shut-off lever Seat : fabric seat Seat : mechanical suspension seat Seat : vinyl seat Seat adjustment part : backrest, slide forward / back	Fire extinguisher bracket	0
Front window washer Front windows on upper, lower and left side can be opened Glove compartment Hot & cool box Intermittent windshield wipers Lower cab front guard OPG top guard Level I (ISO10262) compliant cab Pilot control shut-off lever Seat belt Seat : fabric seat Seat : mechanical suspension seat Seat adjustment part : backrest, slide forward / back	Floor mat	•
Front windows on upper, lower and left side can be opened Glove compartment Hot & cool box Intermittent windshield wipers Lower cab front guard OPG top guard Level I (ISO10262) compliant cab Pilot control shut-off lever Seat belt Seat : fabric seat Seat : mechanical suspension seat Seat : vinyl seat Seat adjustment part : backrest, slide forward / back	Footrest	•
left side can be opened Glove compartment Hot & cool box Intermittent windshield wipers Lower cab front guard OPG top guard Level I (ISO10262) compliant cab Pilot control shut-off lever Seat belt Seat : fabric seat OSeat : winyl seat Seat adjustment part : backrest, slide forward / back	Front window washer	•
Hot & cool box Intermittent windshield wipers Lower cab front guard OPG top guard Level I (ISO10262) compliant cab Pilot control shut-off lever Seat belt Seat : fabric seat OSeat : mechanical suspension seat Seat : vinyl seat Seat adjustment part : backrest, slide forward / back	Front windows on upper, lower and left side can be opened	•
Intermittent windshield wipers Lower cab front guard OPG top guard Level I (ISO10262) compliant cab Pilot control shut-off lever Seat belt Seat : fabric seat Seat : mechanical suspension seat Seat : vinyl seat Seat adjustment part : backrest, slide forward / back	Glove compartment	•
Lower cab front guard OPG top guard Level I (ISO10262) compliant cab Pilot control shut-off lever Seat belt Seat : fabric seat Seat : mechanical suspension seat Seat : vinyl seat Seat adjustment part : backrest, slide forward / back	Hot & cool box	•
OPG top guard Level I (ISO10262) compliant cab Pilot control shut-off lever Seat belt Seat : fabric seat Seat : mechanical suspension seat Seat : vinyl seat Seat adjustment part : backrest, slide forward / back	Intermittent windshield wipers	•
compliant cab Pilot control shut-off lever Seat belt Seat : fabric seat Seat : mechanical suspension seat Seat : vinyl seat Seat adjustment part : backrest, slide forward / back	Lower cab front guard	0
Seat belt Seat : fabric seat Seat : mechanical suspension seat Seat : vinyl seat Seat adjustment part : backrest, slide forward / back	OPG top guard Level I (ISO10262) compliant cab	0
Seat : fabric seat Seat : mechanical suspension seat Seat : vinyl seat Seat adjustment part : backrest, slide forward / back	Pilot control shut-off lever	•
Seat : mechanical suspension seat Seat : vinyl seat Seat adjustment part : backrest, slide forward / back	Seat belt	•
Seat : vinyl seat Seat adjustment part : backrest, slide forward / back	Seat : fabric seat	0
Seat adjustment part : backrest, slide forward / back	Seat : mechanical suspension seat	0
slide forward / back	Seat : vinyl seat	•
Sun visor O	Seat adjustment part : backrest, slide forward / back	•
	Sun visor	0

Upper cab front guard

4 fluid-filled elastic mounts

0

MONITOR SYSTEM
Alarm buzzers: Engine oil pressure and engine overheat
Meters: Hourmeter and trip-meter, engine coolant temperature gauge and fuel gauge
Pilot lamps: Engine preheat, work light, autoidle
Warning lamps: Alternator charge, engine oil pressure, engine overheat, air filter restriction and minimum fuel level, engine, pilot control shut-off lever warning
LIGHTS
2 working lights
UPPERSTRUCTURE
Batteries 2 x 52 Ah
Counterweight 800 kg
Electric fuel refilling pump O
Fuel level float
Hydraulic oil level gauge
Rear view mirror (right & left side)
Swing parking brake
Tool box •
Undercover

UNDERCARRIAGE	
Blade	0
Bolt-on sprocket	•
Hydraulic track adjuster	•
Reinforced track links with pin seals	•
Travel motor covers	•
Travel parking brake	•
Triple grouser shoe 450 mm	•
Upper and lower rollers	•
FRONT ATTACHMENTS	
Arm 1.60 m	_

FRONT ATTACHMENTS	
Arm 1.62 m	•
Arm 2.12 m	0
Boom 3.72 m	•
Bucket clearance adjust mechanism	•
Bucket 0.28 m³ (ISO heaped)	•
Centralized lubrication system	•
Dirt seal on all bucket pins	•
HN bushing	•
Monolithically cast bucket link A	•
Reinforced resin thrust plate	•
WC (tungsten-carbide) thermal spraying	•
4-side reinforced arm	0
ATTACHMENTS	
Accessories for breaker	0
Accessories for breaker & crusher	0

OTHERS Global e-Service O

0

0

Accessories for 2 speed selector

Attachment basic piping

MEMO



Hitachi Environmental Vision 2050

Our Environmental Vision envisions a low-carbon society; a resource efficient society; a harmonized society with nature. To achieve such a sustainable society, we have established a set of long-term environmental targets called Hitachi Environmental Innovation 2050.

Reducing Environmental Impact by New ZAXIS

Hitachi makes a green way to cut carbon emissions for global warming prevention according to LCA*. New ZAXIS utilizes lots of technological advances, including the new ECO mode, and Isochronous Control. Hitachi has long been committed to recycling of components, such as aluminum parts in radiators and oil cooler. Resin parts are marked for recycling. *Life Cycle Assessment – ISO 14040



Illustrations and photos show the standard models, and may or may not include optional equipment, accessories, and all standard equipment with some differences in color and features.

Before use, read and understand the Operator's Manual for proper operation.

WHitachi Construction Machinery Co., Ltd. www.hitachi-c-m.com

KS-EN248S 19.06 (KA/AK,HT₃)